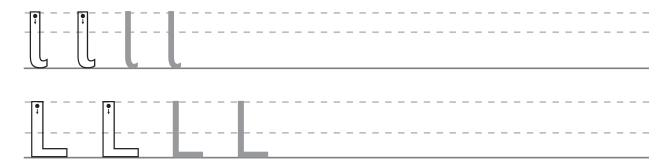


Practise writing the letters in the big letters above. Start at the dot. Then practise them below:



Find and circle the pictures which begin with the 'l' sound (as in 'lip'):




Find the right letters

Say the sound of the letter in the box. Then circle all the letters which are the same.



bdhnbh

Words we know



Circle the picture which does not rhyme.



Match the letters

Join the lower case and upper case letters together and write them on the line.

	 0
	© +
	 0
+	
	G
()	

Words we can read


Practise reading these words. Try and think of a sentence for each word.

girl	house	look	are
they	put	boy	cannot
her	see	into	garden

Circle the pictures which end in the 'b' sound.



Tricky Words to practise



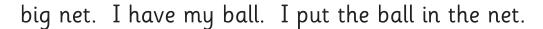
Reading Practice

Practise these words with your teacher. Then read the story.

has	not	cannot	see	her
big	have	puts	house	They

Pippa and the net

Pippa has a net. I can see her net. It is a



Pippa puts the net in the house. I cannot see the net.

I cannot see the ball. They are in the house.




True or false?

Read the sentences and tick the right box. You might have to read the story again.

True False

- 1. Pippa has a big net.
- 2. Pippa puts the ball into the net.
- 3. Arin puts the net and the ball into the house.



Fill in the gaps

See if you can fill in the missing words. Then practise reading them.

One	More than one
leg	
girl	
	hens
ball	

One	More than one
	mugs
egg	
net	
	pigs

Now see if you can complete the sentences. Choose a word from the box on the right.

1. I saw four _____ in the nest.

egg / eggs

2. I got a new _____ from the shop. ball / balls





Teacher Feedback